



Today, we'll cover:

- What FastTrack is
- Why we use FastTrack
- Who has roles in FastTrack
- How to submit a manuscript and the additional files needed to publish it

What is FastTrack?





What is FastTrack?





FastTrack

FastTrack is an automated, web-based manuscript management and tracking system. It facilitates double-blind reviews, allows authors to track the status of their submissions, and streamlines the administrative and peer review process.

- Express Academic Services

Why do we use FastTrack?



FastTrack allows Extension Publishing to:

- Organize manuscript submissions and peer review
- Manage the peer review process
- Facilitate double-blind peer review
- Archive files associated with published manuscripts

Who has roles in FastTrack?



There are a few roles in FastTrack, including:

Manager — Lagene Taylor, Publishing Coordinator

Reviewer — Faculty and technical experts

"Editor" — Program directors

Author - YOU!

How do I use FastTrack?



To get started in FastTrack, you need to:

- Create an account
 - http://wsu.expressacademic.org
- Log in
 - User ID
 - Password









http://wsu.expressacademic.org

Login.

Login

Thank you for submitting your publication to the WSU Extension FastTrack Peer Review System.

ATTENTION

- Publication titles are limited to 95 characters (including spaces).
- A Manuscript Proposal Form is no longer required.
- It is up to the author to confirm that the topic of the manuscript is NOT currently addressed in the Extension Publications Store (http://pubs.wsu.edu). Failure to do so could result in manuscript rejection.
- Manuscripts are ONLINE ONLY unless otherwise requested.
- Once accepted, check the progress of your manuscript as it moves through the edit queue: http://cahnrs.wsu.edu/communications/publications-editing-queue/

User ID:	
Password:	
Log In	

Want to submit a document, but don't have an account? Register here.

Can't log in? Click for assistance.

Questions? Please, contact FastTrack support.

Manuscript FastTrack v.6.0.8 © 2000-2011 Express Academic Services

Want to submit a document, but don't have an account? Register here.

Submit a Manuscript







Logged in as MangiapaniC | Logout



My submissions

Thank you for submitting your manuscript to the WSU Extension FastTrack Peer Review System.

NOTE:

- Publication titles are limited to **95** characters (including spaces).
- Be sure to review the Author Guidelines.
- Please do not use punctuation in your filenames. This causes download errors and the files are unusable.
- Please upload your manuscript as a Word file, with low resolution images embedded within the file. We cannot accept PDF files for review.
- Please DO NOT design your document.
- Please submit straight text with embedded images. We will take care of the design after editing.
- Please remove ALL author names from the document.
- Please do not distinguish between photos, diagrams, charts, and other graphic illustrations -- all are to be labeled as figures and numbered sequentially. Each figure must be cited by number, in order as referred to in the text, ahead of where the figure is placed on a page. Each figure must have a CAPTION.
- Each image uploaded should include the corresponding figure number, from the manuscript, in the file name.

This page shows your current submissions to WSU Extension. Use this page to check on the status of your in-process submission(s) and statistics for published submissions. Click the **Help** button for more information.

You have no current submissions in the system.

Click here to submit a document



Email the editor for questions.



Submit a Manuscript





- Be sure to review the Author Guidelines.
- Please do not use punctuation in your filenames. This causes download errors and the files are unusable.
- Please upload your manuscript as a Word file, with low resolution images embedded within the file. We cannot accept PDF files for review.
- Please DO NOT design your document.
- Please submit straight text with embedded images. We will take care of the design after editing.
- Please remove ALL author names from the document.
- Please do not distinguish between photos, diagrams, charts, and other graphiallustrations -- all are to be labeled as figures and numbered sequentially. Each figure must be cited by number, in order as referred to in the text, ahead of where the figure is placed on a page. Each figure must have a CAPTION.
- Each image uploaded should include the corresponding figure number, from the manuscript, in the file name.

If you are having difficulty submitting this form and you are using Internet Explorer on Windows, please try Firefox or Chrome before you contact support.

Document details	
Title:	
Author(s):	
1 No. 1049	Enter author names separated by commas, for example: Dr. John Smith, Dr. Ted Jones, Fred Bally.
Document type:	[choose type] ▼
Document topic(s):	1.00 Agriculture 1.10 Agriculture Business 1.11 - Decision Adrs 1.12 - Economic Analysis 1.13 - Enterprise Budgets 1.14 - Natherling 1.15 - Record Systems 1.16 - Risk Management 1.17 - Taxes and Policy 1.17 - Rake Management 1.18 - Risk Management 1.19 - Taxes and Policy
Document file:	Choose File No file chosen There is a 50 MB file upload size limit. Valid file types: jpeg, jpg, gif, png, doc, docx, xls, xlsx, pdf, rtf, wpd, txt, zip, ppt, pptx. You may attach additional files in the next screen, after clicking on Submit below.
Comments to Editor:	Enter any comments or suggestions.

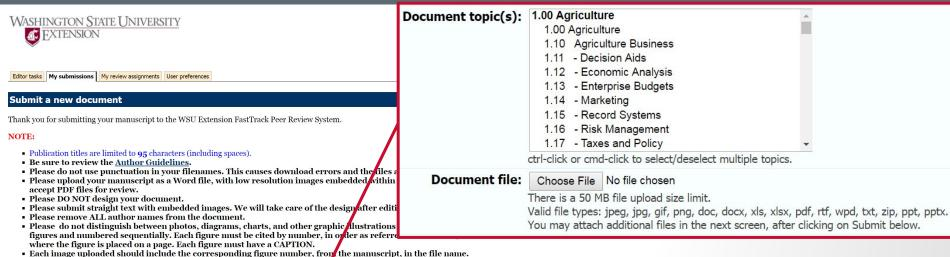
Document Details:

- **Title** of your manuscript
- **Author** names
- **Document type**
 - FactSheet (FS)
 - Manual (EM)
 - Curricula (EC)
 - Online Module (OM)
 - **Technical Bulletin (TB)**
 - **PNW**
 - Video (PRV)

FastTrack for Authors

Submit a Manuscript &





If you are having **difficulty submitting this form** and you are using Internet Explorer on Windows, please try **Firefox** or **Chrome** before

you contact support.

cument details as, for example: Dr. John Smith, Dr. Ted Jones, Fred Baily cument topic(s): 1.00 Agriculture 1.10 Agriculture Business 1.11 - Decision Aids 1.12 - Economic Analysis 1.13 - Enterprise Budgets 1.14 - Marketing 1.15 - Record Systems 1.16 - Risk Management 1 17 - Taxes and Policy ctrl-click or cmd-click to select/deselect multiple topics Document file: Choose File No file chosen There is a 50 MB file upload size limit. Valid file types: jpeg, jpg, gif, png, doc, docx, xls, xlsx, pdf, rtf, wpd, txt, zip, ppt, pptx. Comments to Editor: Enter any comments or suggestions.

Document Topics

Choose one or many

Document File

- 50 MB limit
- Valid file types

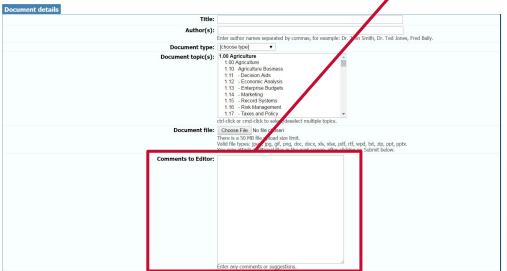
Submit a Manuscript &





- Publication titles are limited to 95 characters (including spaces).
- Be sure to review the Author Guidelines.
- Please do not use punctuation in your filenames. This causes download errors and the files are unusable.
- Please upload your manuscript as a Word file, with low resolution images embedded within the file. We cannot accept PDF files for review.
- Please DO NOT design your document.
- Please submit straight text with embedded images. We will take care of the design after editing.
- Please remove ALL author names from the document.
- Please do not distinguish between photos, diagrams, charts, and other graphic illustrations -- all are to be labeled as
 figures and numbered sequentially. Each figure must be cited by number, in order as referred to in the text, ahead of where the figure is placed on a page. Each figure must have a CAPTION.
- Each image uploaded should include the corresponding figure number, from the manuscript, in the file name.

If you are having difficulty submitting this form and you are using Internet Explorer on Windows, please try irefox or Chrome before you contact support.



Comments to Editor:	
	Enter any comments or suggestions.

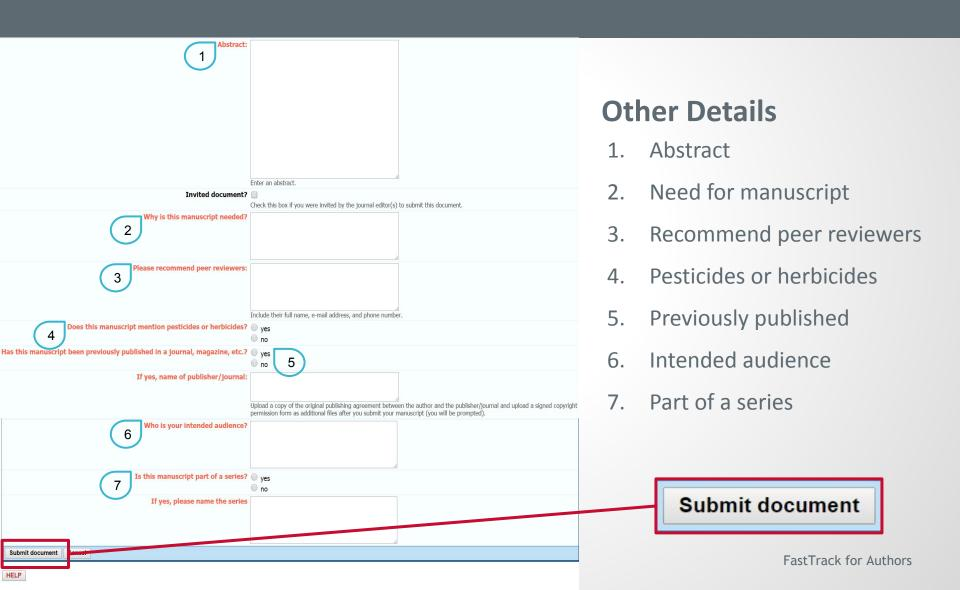
Comments to Editor

- If a revision, previous publication number
- Any other helpful notes or information

FastTrack for Authors

Submit a Manuscript 💩





Submit Successful!



My submissions My review assignments User preferences


My submissions

Thank you for submitting your manuscript to the WSU Extension FastTrack Peer Review System.

NOTE:

- Publication titles are limited to 95 characters (including spaces).
- Be sure to review the Author Guidelines.
- Please do not use punctuation in your filenames. This causes download errors and the files are unusable.
- Please upload your manuscript as a Word file, with low resolution images embedded within the file. We cannot accept PDF files for review.
- Please DO NOT design your document.
- Please submit straight text with embedded images. We will take care of the design after editing.
- Please remove ALL author names from the document.
- Please do not distinguish between photos, diagrams, charts, and other graphic illustrations -- all are to be labeled as figures and numbered sequentially. Each figure must be cited by number, in order as referred to in the text, ahead of where the figure is placed on a page. Each figure must have a CAPTION.
- Each image uploaded should include the corresponding figure number, from the manuscript, in the file name.

This page shows your current submissions to WSU Extension. Use this page to check on the status of your in-process submission(s) and statistics for published submissions. Click the **Help** button for more information.



New submission appears in My Submissions tab. Click on the Submission ID to access information.

Additional Files



Separately add all files associated with the manuscript, such as figure images, excel spreadsheets, and copyright forms.

Editor tasks | My submissions | My review assignments | User preferences

Submission 2016-1788:

How to Submit a Manuscript in FastTrack

Submission summary

Submission ID: 2016-1788

Corresponding author: Christina Mangiapani (MangiapaniC)

Title: How to Submit a Manuscript in FastTrack

Author(s): Christina L. Mangiapani

Type: Extension Manual

Submission date: 19 Aug 2016, 5:23pm

Assigned to editor: —

Status: Submitted

Abstract: Extension publications authors often run into problems when trying to submit a manuscript to be published. FastTrack, an automated, web-based

manuscript management system, is meant to streamline the publications process, but it can take some time to become familiar with the system. This

publication intends to teach authors with a manuscript how to submit it, and associated files, in FastTrack.

Submission file: How to Submit a Manuscript on FastTrack.docx

Manuscript Attachments: none [add attachment]

Submitted reviews:

Return to submission list

Additional Files



Upload files in a correct file format, and name the files appropriately and clearly (e.g., Figure 1, Table 4).

Upload attachment

Editor tasks | My submissions

Cancel

My review assignments

User preferences

Add attachment to submission 2016-1788

Attach a file Attach file: Choose File No file chosen There is a 50 MB file upload size limit. Valid file types: jpeg, jpg, gif, png, doc, docx, xls, xlsx, pdf, rtf, wpd, txt, zip, ppt, pptx You may attach additional files in the next screen, after uploading this file. File description/contents:



Your manuscript is ready for the peer review process.

Editor tasks

My submissions | My review assignments | User preferences

Submission 2016-1788:

How to Submit a Manuscript in FastTrack

Submission summary

Submission ID: 2016-1788

Corresponding author: Christina Mangiapani (MangiapaniC)

Title: How to Submit a Manuscript in FastTrack

Author(s): Christina L. Mangiapani

Type: Extension Manual

Submission date: 19 Aug 2016, 5:23pm

Assigned to editor: —

Status: Submitted

Abstract: Extension publications authors often run into problems when trying to submit a manuscript to be published. FastTrack, an

automated, web-based manuscript management system, is meant to streamline the publications process, but it can take some time to become familiar with the system. This publication intends to teach authors with a manuscript how to submit it, and associated files, in FastTrack.

Submission file: How to Submit a Manuscript on FastTrack.docx

Manuscript Attachments: Figure 1.PNG (0.05 MB)

Figure 2.PNG (0.05 MB)

[Attach another file]

Submitted reviews:



How long does it take for peer review?



How long does it take for peer review?

• The automatic system-assigned timeframe is 14 days. This timeframe is also adjustable by the Program Directors. Peer review can take anywhere from 1 day to 30 days; it all depends on the availability of the reviewers and whether the Program Director has to reassign new reviewers.



Do I embed images in my manuscript?



Do I embed images in my manuscript?

 Yes, please include low-resolution images in the uploaded manuscript. This will allow the peer reviewers to review the entire document.



Should images be high resolution?



Should images be high resolution?

- High-resolution (200 dpi at 3x3 inches) images should be uploaded separately into the submission. We will use these for the graphic design.
- We request that low-resolution (72 dpi) images be embedded into your manuscript.



Do I have to recommend peer reviewers?



Do I have to recommend peer reviewers?

 No, but it is highly recommended. It can help speed up the process is the Program Director does not have to search for peer reviewers.



What triggers pesticide review?



What triggers pesticide review?

 Any mention of pesticides or herbicides, by specific name or not, will trigger pesticide review.

Remember...



- Prep all files prior to submission.
- FastTrack times out in 30 minutes.
- Embed low-resolution images in manuscript.
- Upload high-resolution images.
- Email editor with questions.

Questions?







Other Resources

http://cahnrs.wsu.edu/communications/getting-published/fasttrack/